

Assessing Corruption Risk on Institutional Level: Sharing Good Practices



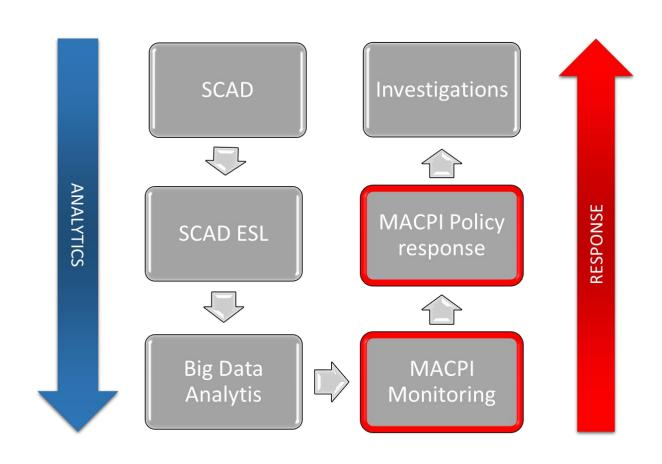
- ✓ Innitialy developed in 2014-2015 with the support of the European Commission's DG HOME
- ✓ Implemented in:
 - □BG: MoD, Labor Inspectorate, Border Police, Traffic Police, Customs, Directorate for National Construction Control, National Revenue Agency
 - ☐ IT: Health Services, Chamber of Commerce
 - ☐ ME: Tax Authority, Podgorica City
 - ☐ BiH: Public Procurement Agency, Public Cantonal Hospital of UNA SANA canton in Bihać
 - ☐ MK: Directorate for Technological and Industrial Development Zones, Agricultural inspectorate
 - RO: National Integrity Agency, Competition Council, Brasov City Hall
 - ☐ ES: Regional anti-fraud agency
 - ☐ AL: Labour inspectorate, Shkodra Municipiality, Berati Municipaility
 - ☐ HR: Customs
 - ☐ RS: City of Novi Pazar, City of Kragujevac
 - ☐ HU: Budapest 8th district, Budapest main district



CSD, 2015 https://go.csd.bg/MACPI-2015



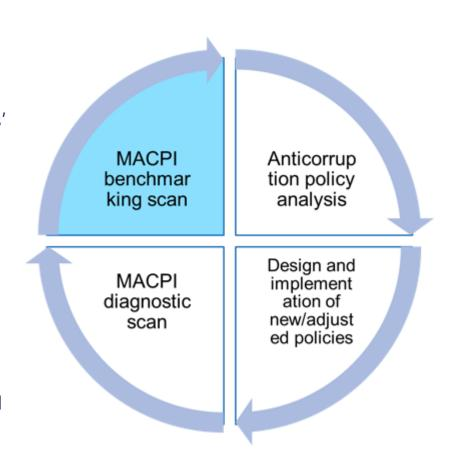
Designed as a policy tool





MACPI diagnostics cycle

- ✓ Designed for an assessment and periodic monitoring of anticorruption policies' coverage, actual and planned implementation, and effectiveness at the level of individual public institution;
- ✓ (Assisted) Self-assessment approach;
- ✓ Applied through quantitative surveys among institution's employees, external experts, familiar with the institution's activities and "clients" of the respective institution;
- ✓ Assessment of the levels of corruption pressure both actual experiences and estimates.





MACPI indicators and methods

Indicators / Methods	MACPI In- depth interview	MACPI officials	MACPI experts	MACPI Clients
Corruption interest	Х			
Actual Corruption pressure		X		X
Estimated Corruption pressure per activity		X	X	
Corruption attitudes				X
Implementability of AC policies		×	×	
Implementation of AC policies		X	X	
Coverage of AC policies		X	X	
Estimated effectiveness of AC policies		X	X	



Example results:

MACPI Analysis: Bulgarian

Ministry of Defence

Policies/ Activities	Activity 1	Activity 2	Activity 3	Activity 4	Activity 5	Activity 6	Activity 7	Activity 8	Activity 9	Activity 10
Actual corruption pressure	27%	13%	20%	29%	1 7 %	17%	1 7 %	19%	26%	16%
AC Policy 1	14%	83%	58%	15%	15%	48%	17%	25%	17%	23%
AC Policy 2	7%	92%	65%	17%	27%	45%	19%	35%	16%	34%
AC Policy 3	32%	79%	59%	25%	43%	49%	24%	46%	29%	50%
AC Policy 4	8%	85%	55%	14%	52%	46%	17%	32%	43%	31%
AC Policy 5	50%	61%	42%	35%	39%	44%	38%	48%	41%	53%
AC Policy 6	56%	70%	56%	36%	40%	57%	42%	55%	40%	58%
AC Policy 7	85%	13%	9%	9%	10%	11%	62%	7%	6%	27%
AC Policy 8	62%	54%	41%	16%	25%	22%	79%	29%	22%	42%
AC Policy 9	60%	82%	62%	40%	53%	60%	48%	58%	49%	53%
AC Policy 10	4%	92%	50%	16%	15%	39%	16%	28%	15%	28%
AC Policy 11	5%	86%	35%	18%	9%	35%	18%	24%	9%	14%

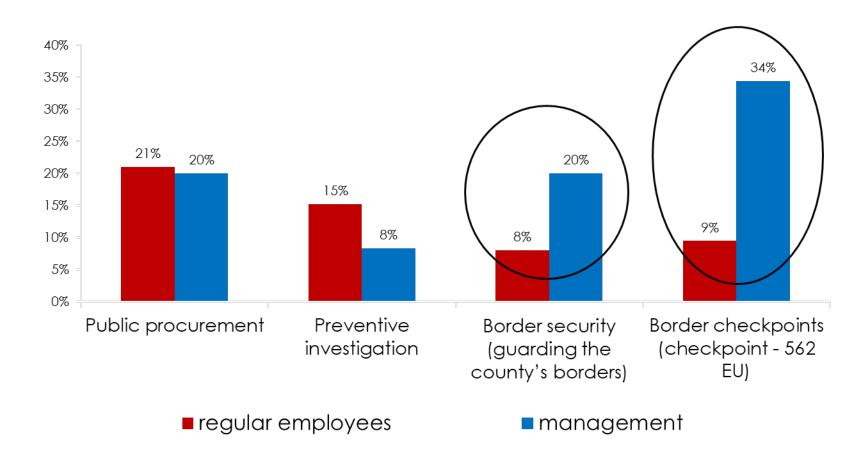


Example results:

MACPI Discrepancies analysis: Bulgarian Border

Police 2015

Susceptibility to pressure from outside (0 - 100%)





Thank you!